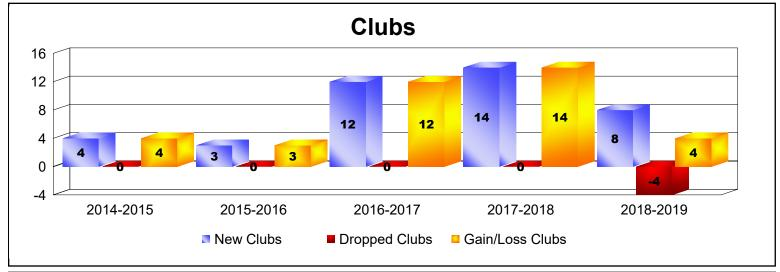
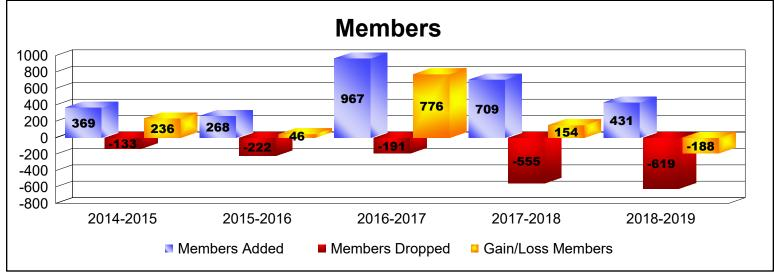
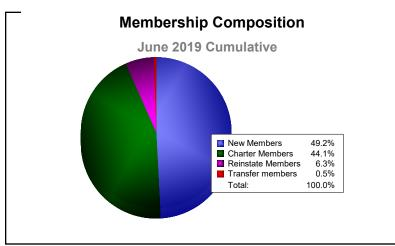
District 320 F

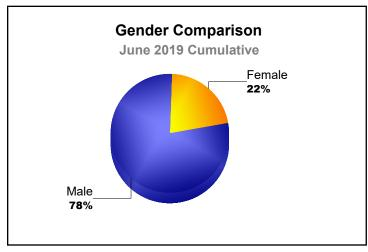
As of June 2019 Cumulative

Year	New Clubs	Dropped Clubs	Gain/ Loss Clubs	New Members	Charter Members	Reinstate Members	Transfer Members	Total Member Added	Total Members Dropped	Gain/ Loss Members
2014-2015	4	0	4	226	139	2	2	369	-133	236
2015-2016	3	0	3	182	82	1	3	268	-222	46
2016-2017	12	0	12	607	333	25	2	967	-191	776
2017-2018	14	0	14	350	334	22	3	709	-555	154
2018-2019	8	-4	4	212	190	27	2	431	-619	-188
Average	8	-1	7	315	216	15	2	549	-344	205









MBR0065 Page 1 of 1 10/23/2019 1:29:21PM